# Surface Mount Monolithic Amplifier

# DC-2 GHz

#### Features

- InGaP HBT microwave amplifier
- Miniature SOT-89 package
- Internally Matched to 50 Ohms
- Frequency range, DC to 2 GHz
- Output power, 15.5 dBm typ.
- Excellent package for heat dissipation, exposed metal bottom
- Low thermal resistance for high reliability
- Aqueous washable
- Protected by US Patent 6,943,629

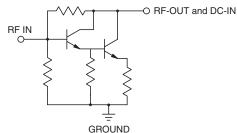
#### **Applications**

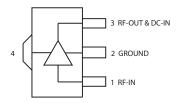
- Cellular
- PCS
- Communication receivers & transmitters

# **General Description**

Gali...52+ (RoHS compliant) is a wideband amplifier offering high dynamic range. Lead finish is SnAgNi. It has repeatable performance from lot to lot, and is enclosed in a SOT-89 package. It uses patented Transient Protected Darlington configuration and is fabricated using InGaP HBT technology. Expected MTBF is 14,000 years at 85°C case temperature. Gali...52+ is designed to be rugged for ESD and supply switch-on transients.

#### simplified schematic and pin description





Function	Pin Number	Description	
RF IN	1	RF input pin. This pin requires the use of an external DC blocking capacitor chosen for the frequency of operation.	
RF-OUT and DC-IN	3	RF output and bias pin. DC voltage is present on this pin; therefore a DC blocking capacitor is necessary for proper operation. An RF choke is needed to feed DC bias without loss of RF signal due to the bias connection, as shown in "Recommended Application Circuit".	
GND	2,4	Connections to ground. Use via holes as shown in "Suggested Layout for PCB Design" to reduce ground path inductance for best performance.	



For detailed performance specs & shopping online see web site

REV. R M120653 D60129 EE-7974Q GALI-52+ RS/YB/FL/AM 120305

P.O. Box 350166, Brooklyn, New York 11235-0003 (718) 934-4500 Fax (718) 332-4661 The Design Engineers Search Engine Contract Provides ACTUAL Data Instantly at minicipative contract of the second search Engineers Search Enginteers Search Engineers Search Enginte

IF/IF MICROWAVE COMPONENTS

Notes: 1. Performance and quality attributes and conditions not expressly stated in this specification sheet are intended to be excluded and do not form a part of this specification sheet.
2. Electrical specification sheet are subject to Mini-Circuit's applicable established test performance criteria and measurement instructions.
3. The parts covered by this specification sheet are subject to Mini-Circuit's applicable established test performance criteria and measurement instructions.
3. The parts covered by this specification sheet are subject to Mini-Circuit's applicable established test performance criteria and measurement instructions.
3. The parts covered by this specification sheet are subject to Terms and the exclusive rights and menedies thereunder, please visit Mini-Circuit's vebsite at www.minicircuits.com/MCLStore/terms.jsp.



# Gali 52+

CASE STYLE: DF782 PRICE: \$1.29 ea. QTY. (20)

+ RoHS compliant in accordance with EU Directive (2002/95/EC)

The +Suffix has been added in order to identify RoHS Compliance. See our web site for RoHS Compliance methodologies and qualifications.



Parameter		Min.	Тур.	Max.	Units
Frequency Range*		DC		2	GHz
Gain	f=0.1 GHz		22.9		dB
	f=1 GHz		20.8		
	f=2 GHz	16	17.8		
	f=3 GHz		15.9		
	f=4 GHz		14.4		
Input Return Loss	f= DC to 2 GHz		16.5		dB
Output Return Loss	f= DC to 2 GHz		15.5		dB
Output Power @ 1 dB compression	f=1 GHz	13.5	15.5		dBm
Output IP3 f=1 G			32		dBm
Noise Figure	f=1 GHz		2.7		dB
Recommended Device Operating Current			50		mA
Device Operating Voltage		4.0	4.4	4.8	V
Device Voltage Variation vs. Temperature at 50 mA			-3.2		mV/°C
Device Voltage Variation vs. Current at 25°C		3.5		mV/mA	
Thermal Resistance, junction-to-case <sup>1</sup>		85		°C/W	

\*Guaranteed specification DC-2 GHz. Low frequency cut off determined by external coupling capacitors.

## **Absolute Maximum Ratings**

Parameter	Ratings		
Operating Temperature*	-45°C to 85°C		
Storage Temperature	-65°C to 150°C		
Operating Current	65mA		
Input Power	13dBm		

Note: Permanent damage may occur if any of these limits are exceeded.

These ratings are not intended for continuous normal operation. <sup>1</sup>Case is defined as ground leads.

\*Based on typical case temperature rise 3°C above ambient.

Mini-Circuits

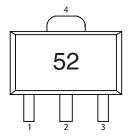
For detailed performance specs & shopping online see web site

P.O. Box 350166, Brooklyn, New York 11235-0003 (718) 934-4500 Fax (718) 332-4661 The Design Engineers Search Engine COMPONENTS

Notes: 1. Performance data contained herein are based on Mini-Circuit's applicable established test performance criteria and measurement instructions. 3. The parts covered by this specification sheet. 2. Electrical specification sheet. 1. Electrical specification sheet and performance data contained herein are based on Mini-Circuit's applicable established test performance criteria and measurement instructions. 3. The parts covered by this specification sheet. Performance data contained herein, For a full statement of the Standard Terms"; Purchasers of this part are entitled to the rights and benefits contained therein. For a full statement of the Standard Terms and the exclusive rights and remedies thereunder, please visit Mini-Circuit's website at www.minicircuits.com/MCLStore/terms.jsp.



# **Product Marking**



Markings in addition to model number designation may appear for internal quality control purposes.

#### Additional Detailed Technical Information

Additional information is available on our web site. To access this information enter the model number on our web site home page.

Performance data, graphs, s-parameter data set (.zip file)

#### Case Style: DF782

Plastic package, exposed paddle, lead finish: tin/silver/nickel

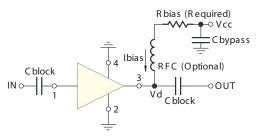
Tape & Reel: F55 7" reels with 20, 50, 100, 200, 500, 1K devices.

Suggested Layout for PCB Design: PL-019

Evaluation Board: TB-409-52+

**Environmental Ratings: ENV08T2** 

# **Recommended Application Circuit**



Test Board includes case, connectors, and components (in bold) soldered to PCB

R BIAS				
Vcc	"1%" Res. Values (ohms) for Optimum Biasing			
7	51.1			
8	69.8			
9	88.7			
10	110			
11	130			
12	150			
13	169			
14	191			
15	210			
16	232			
17	261			
18	280			
19	301			
20	316			



For detailed performance spect & shopping online see web site

P.O. Box 350166, Brooklyn, New York 11235-0003 (718) 934-4500 Fax (718) 332-4661 The Design Engineers Search Engine Carl Provides ACTUAL Data Instantly at minicipations.

IFIRE MICROWAVE COMPONENTS

IFIRE MICROWAVE COMPONENTS

Notes: 1. Performance and quality attributes and conditions not expressly stated in this specification sheet are intended to be excluded and do not form a part of this specification sheet.
2. Electrical specifications and performance data contained herein are based on Mini-Circuits applicable established test performance enteria and measurement instructions.
3. The parts covered by this specification sheet are subject to Mini-Circuits standard Terms'): Purchasers of this part are entited to the rights and benefits contained therein. For a full statement of the Standard Terms and benefits and measurement, please visit Mini-Circuits' website at www.minicircuits.com/MCLStore/terms.jsp. Page 3 of 4



## **ESD** Rating

Human Body Model (HBM): Class 1B (500v to < 1000v) in accordance with ANSI/ESD STM 5.1 - 2001

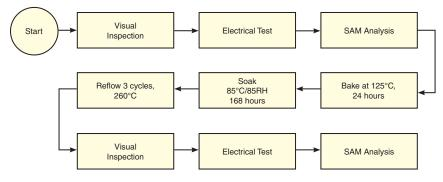
Machine Model (MM): Class M1 (< 100v) in accordance with ANSI/ESD STM 5.2 - 1999

#### **MSL** Rating

Moisture Sensitivity: MSL1 in accordance with IPC/JEDECJ-STD-020C

No.	Test Required	Condition	Standard	Quantity
1	Visual Inspection	Low Power Microscope Magnification 40x	MIP-IN-0003 (MCT spec)	45 units
2	Electrical Test	Room Temperature	SCD (MCL spec)	45 units
3	SAM Analysis	Less than 10% growth in term of delamination	J-Std-020C (Jedec Standard)	45 units
4	Moisture Sensitivity Level 1	Bake at 125°C for 24 hours Soak at 85°C/85%RH for 168 hours Reflow 3 cycles at 260°C peak	J-Std-020C (Jedec Standard)	45 units

# **MSL Test Flow Chart**





For detailed performance specs & shopping online see web site

P.O. Box 350166, Brooklyn, New York 11235-0003 (718) 934-4500 Fax (718) 332-4661 The Design Engineers Search Engine Carl Provides ACTUAL Data Instantly at minicipality.com

IFIRE MICROWAVE COMPONENTS
 IFIRE MICROWAVE COMPONENTS
 IFIRE MICROWAVE COMPONENTS
 Notes: 1. Performance and quality attributes and conditions not expressly stated in this specification sheet are intended to be excluded and do not form a part of this specification sheet are subject to
 min-Circuits standard limited warranty and terms and conditions (collectively, "Standard Terms"); Purchasers of this part are entitled to the rights and benefits contained therein. For a full statement of the Standard
 Terms and the exclusive rights and remedies thereunder, please visit Mini-Circuits' website at www.minicircuits.com/MCLStore/terms.jsp.